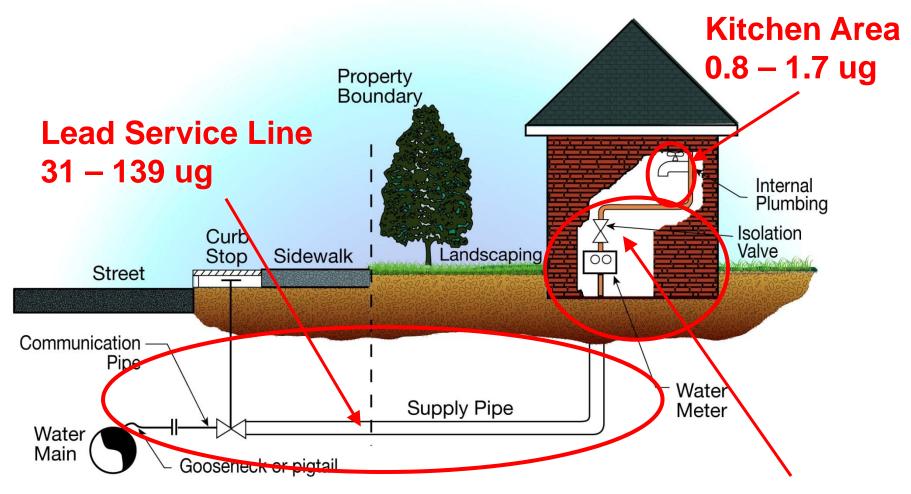


NDWAC Recommendations Related to Lead Service Line Replacements

Stephen Estes-Smargiassi
Director of Planning and Sustainability
Massachusetts Water Resources Authority

advancing the science of water

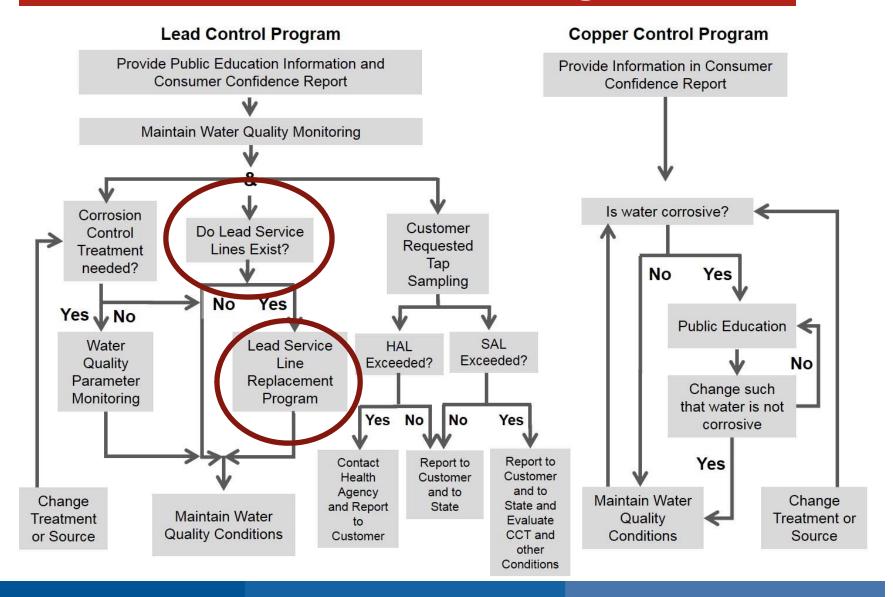
Where Does The Lead Come From?



Source: Adapted from Sandvig, A., P. Kwan, G. Kirmeyer, B. Maynard, D. Mast, R. R. Trussell, S. Trussell, A. Cantor, and A. Prescott. 2008. *Contribution of Service Line and Plumbing Fixtures to Lead and Copper Rule Compliance Issues.* Denver, Colo.: Water Research Foundation. Reprinted with permission.

Premise Plumbing 3.4 – 125 ug

Find and Remove LSLs as Long-term Goal



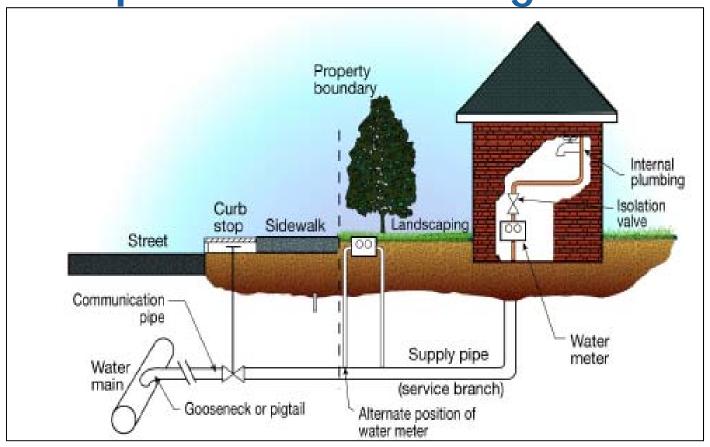
Lead Service Line Replacement Background

(Section 3.1, pp 13-14)

- Under the current LCR:
 - LSL replacement triggered by a lead action level exceedance
 - Action is required in a short time frame;
 results in many partial lead service line replacements (PLSLR)
 - The replacement requirement stops with two consecutive rounds of sampling being under the AL

The views expressed in this presentation are those of the speaker on behalf of the LCR work group and do not necessarily represent those of the U.S. EPA., the Water Research Foundation, or the presenter.

Lead Service Line Replacement Background



Source: Sandvig, A., P. Kwan, G. Kirmeyer, B. Maynard, D. Mast, R. R. Trussell, S. Trussell, A. Cantor, and A. Prescott. 2008. *Contribution of Service Line and Plumbing Fixtures to Lead and Copper Rule Compliance Issues.*Denver, Colo.: Water Research Foundation. Adapted with permission.

The views expressed in this presentation are those of the speaker on behalf of the LCR work group and do not necessarily represent those of the U.S. EPA., the Water Research Foundation, or the presenter.

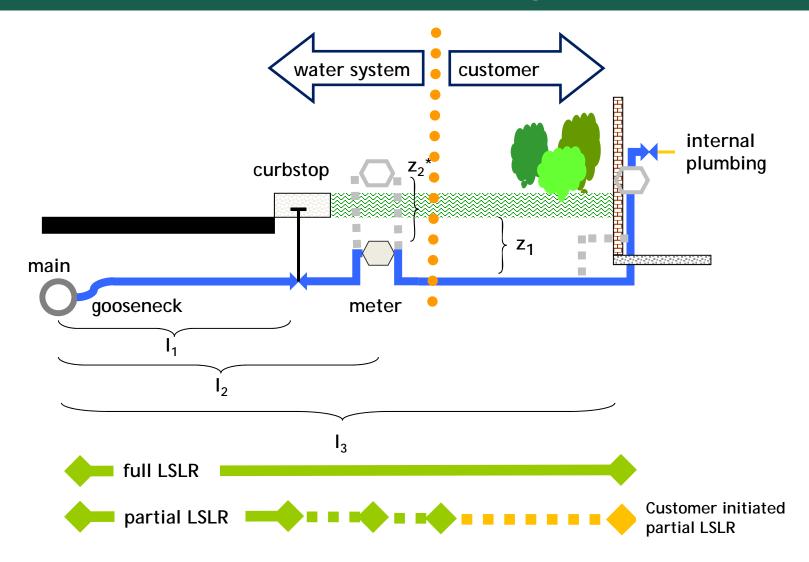
Lead Service Line Replacement Background

(Section 3.1, pp 13-14)

- Science Advisory Board evaluation of effectiveness of PLSLRs concluded:
 - PLSLR does not reliably reduce lead in the short-term
 - PLSLR often associated with short-term elevated drinking water lead levels for some period of time
 - Full LSLR appears in general to effectively and reliably achieve long-term reduction of lead levels in drinking water

The views expressed in this presentation are those of the speaker on behalf of the LCR work group and do not necessarily represent those of the U.S. EPA., the Water Research Foundation or the presenter.

What is a Partial LSL Replacement?



Source: Via, S. "Possible changes to the LCR: implications for the potable water industry and the user - a shared responsibility?" Presentation from the 11th CECIA-IAUPR Biennial Symposium on Potable Water Issues in Puerto Rico: Science, Technology, and Regulation. February 12-13, 2015.

What About Removing LSLs?

- What we thought we knew
 - Removal is always beneficial
- What we know today
 - All removals likely cause a spike in lead levels
 - Lead levels following a partial replacement do not drop to as low a value nor get to a low level as fast as after a full LSL replacement
 - Lots of partial LSLR under current LCR mandatory LSLR requirement





Photos courtesy of Cincinnati Water

Proactive Lead Service Line Replacement


(Section 3.1.2, pp 16-18)

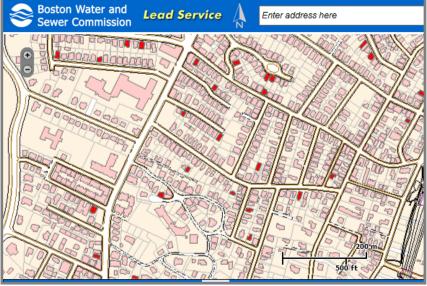
- All systems should establish LSLR programs, which set replacement goals, engage customers in implementing those goals, and provide improved access to information
- Recommended framework:
 - Assume lines are lead if prior to a certain date, unless
 PWS can demonstrate otherwise (incentive for accurate inventory)
 - Targeted outreach to customers with LSLs
 - No penalty for customer refusal; no credit for partial LSLR
 - Goosenecks removed when found

The views expressed in this presentation are those of the speaker on behalf of the LCR work group and do not necessarily represent those of the U.S. EPA., the Water Research Foundation ,or the presenter.

Where are the LSLs?

- Is there an inventory of service lines?
- How can lead service lines be located?
- Are there opportunities to engage real estate and home inspectors?






Images courtesy of Framingham Water and BWSC

Lead Service Line Scratch Test

If it looks like a nickel, it's lead



If it looks like a penny, it's copper

Information at www.mwra.com

Photos courtesy of EPA:

https://www.epa.gov/il/advice-chicago-residents-about-lead-drinking-water



Proactive Lead Service Line Replacement

(Section 3.1.2, pp 16-18)

- Recommended framework continued:
 - Interim replacement milestones (3 year reporting);
 credit for lines determined not to be lead; increasing actions if milestones are not met (see Appendix Tables 1 and 2)
 - Failure to meet target is not a violation; failure to increase actions is
 - SOPs for planned maintenance, emergency repairs, etc. (EPA guidance/templates for small and medium systems.)

The views expressed in this presentation are those of the speaker on behalf of the LCR work group and do not necessarily represent those of the U.S. EPA., the Water Research Foundation ,or the presenter.

Proactive Lead Service Line Replacement

Benefits:

- Primary source of lead in contact with drinking water will be largely removed over time
- Reduced public health risk and costs of corrosion control treatment
- Improved process for planning and replacing LSLs (e.g. can include in capital improvement programs)
- Improved awareness of location of LSLs and PLSLs
- Improved communication with consumers and public health partners about the risks of lead in drinking water
- Reduced risk/consequences from treatment upsets or source water changes

The views expressed in this presentation are those of the speaker on behalf of the LCR work group and do not necessarily represent those of the U.S. EPA., the Water Research Foundation, or the presenter.

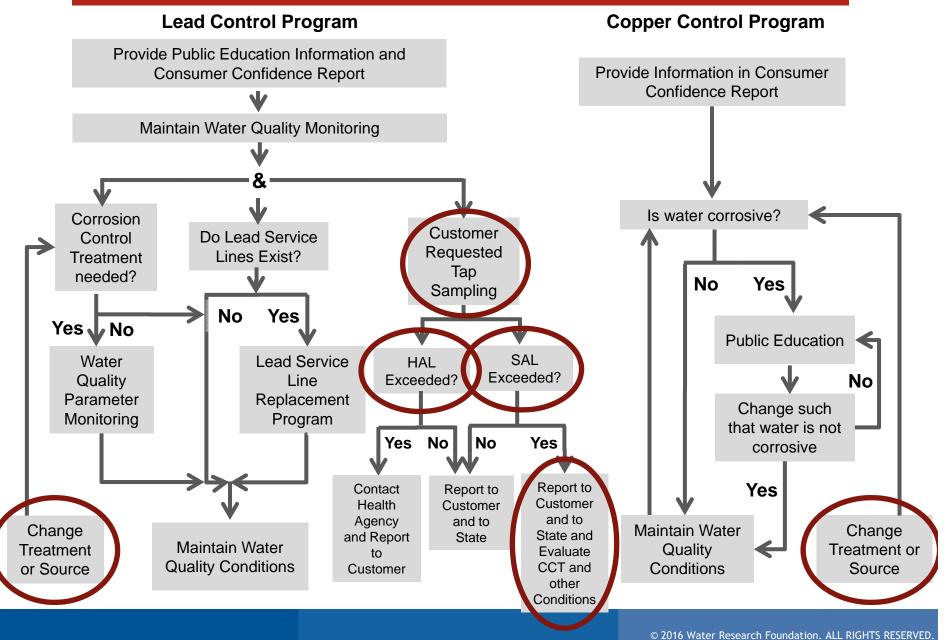


NDWAC Recommendations Related to Customer Center Sampling

Stephen Estes-Smargiassi
Director of Planning and Sustainability
Massachusetts Water Resources Authority

advancing the science of water

Sampling: Continuous & Customer Initiated



Modify Tap Sampling Requirements

- Currently PWSs conduct tap sampling for lead, with sample site selection tiers and first draw sampling protocol. If the AL is exceeded, small/med systems triggered to CCT and all systems must do PE and LSLR until results are under the AL for two monitoring periods
- Issues with current approach:
 - Sampling protocol may not capture the highest lead levels (not from LSL, inconsistent sampling from customers, variability among properties, etc.)
 - Recruitment is difficult and labor intensive
 - Sampling is infrequent and in relatively few homes
 - Implications for CCT are complicated

The views expressed in this presentation are those of the speaker on behalf of the LCR work group and do not necessarily represent those of the U.S. EPA., the Water Research Foundation, or the presenter.

Modify Tap Sampling Requirements

(Section 3.4, pp 30-31)

- Voluntary customer initiated tap sampling (with PE encouraging sampling) to provide customers with information and PWS's with data to identify and correct unanticipated problems
 - Targeted outreach to customers with LSLs and vulnerable populations; available to any customer
- Tap sampling results will be used to:
 - Inform and empower individual households to reduce risk
 - Report to health officials when monitoring exceeds a "household action level"
 - Evaluate effectiveness of CCT and guide reassessment

The views expressed in this presentation are those of the speaker on behalf of the LCR work group and do not necessarily represent those of the U.S. EPA., the Water Research Foundation ,or the presenter.

Assessing the Effectiveness of CCT

(Section 3.4.2, pp 33)

- Tap samples would be reported to primacy agency on a routine bases, and include information on sampling protocols used
- The PWS should maintain the data for review to identify trends and changes; data would be available for public review
- Data to be reviewed during sanitary surveys
- Annually, at the request of the primacy agency, the PWS would provide a report which includes the three most current years of data
- If the 90th percentile of the three years of data exceeds the "System Action Level" then the PWS must assess the cause and potentially re-evaluate CCT or take other actions prescribed by the primacy agency
- Source water and treatment changes would necessitate a review of the tap sampling data in consultation with the primacy agency

The views expressed in this presentation are those of the speaker on behalf of the LCR work group and do not necessarily represent those of the U.S. EPA., the Water Research Foundation, or the presenter.

Sampling - Minor Items We Can Agree On

- Aerators on or off On
- Preflush before stagnation No, normal household use
- Defined stagnation period Yes, but long
- Flow rate Normal household use
- Narrow or wide mouth bottle Wide
- Better instructions



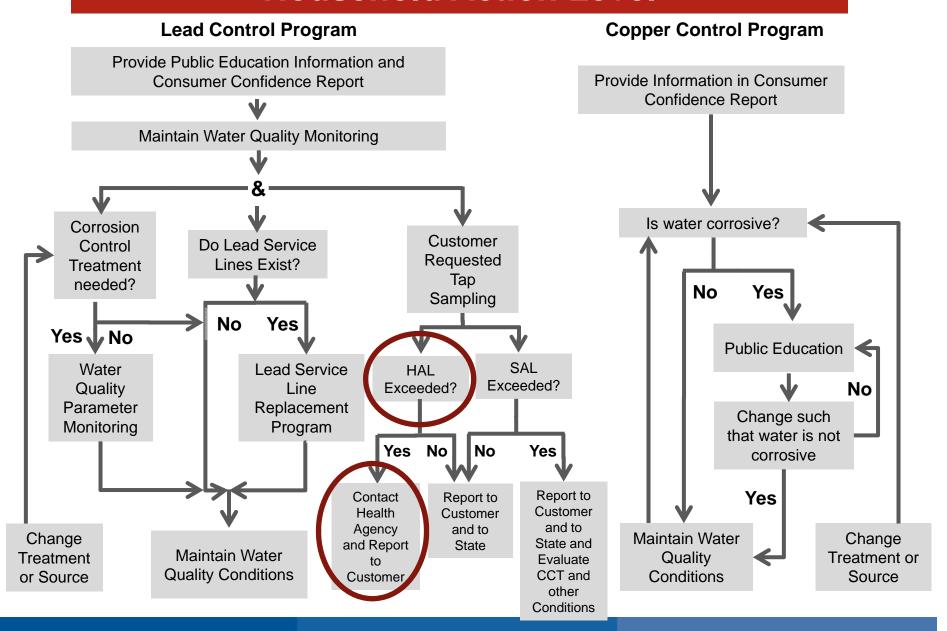


NDWAC Recommendations Related to Household Action Level

Stephen Estes-Smargiassi
Director of Planning and Sustainability
Massachusetts Water Resources Authority

advancing the science of water

Household Action Level



Establish a Household Action Level

(Section 3.5, pp 36-37)

- Current lead action level ("system action level") is based on 90th percentile of collected tap samples
- Household action level would be based on lead concentration necessary to elevate BLL ≥ 5 µg/dL in a healthy, formula fed infant
 - Based on CDC level of concern
- PWS to notify local health department when result of tap sampling is greater than household action level - health department to take action it deems best

The views expressed in this presentation are those of the speaker on behalf of the LCR work group and do not necessarily represent those of the U.S. EPA., the Water Research Foundation ,or the presenter. 73

